A near perfect de novo assembly of a eukaryotic genome using sequence reads of greater than 10 kilobases generated by the Pacific Biosciences RS II

W. Richard McCombie

Disclosures

Orion Genomics – Founder and Shareholder Cancer epigenetics and plant genomics

Previously Compensated Speaker for Illumina, Inc.

Previously Compensated Speaker for Pacific Biosciences, Inc.



### Introduction to the challenge

- Short read NGS has revolutionized resequencing
- De novo assembly is possible but not optimal with short reads
- Long reads improve the ability do *de novo* assembly dramatically
- Even in organisms with a good reference, such as humans, resequencing misses some structural differences relative to the reference

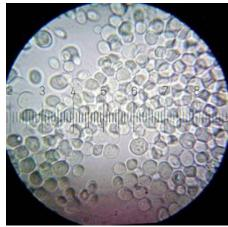
- Plant genomes are very large in general
- There are significant structural differences between different strains of the same plant such as rice
- These structural differences contribute to salient biological differences

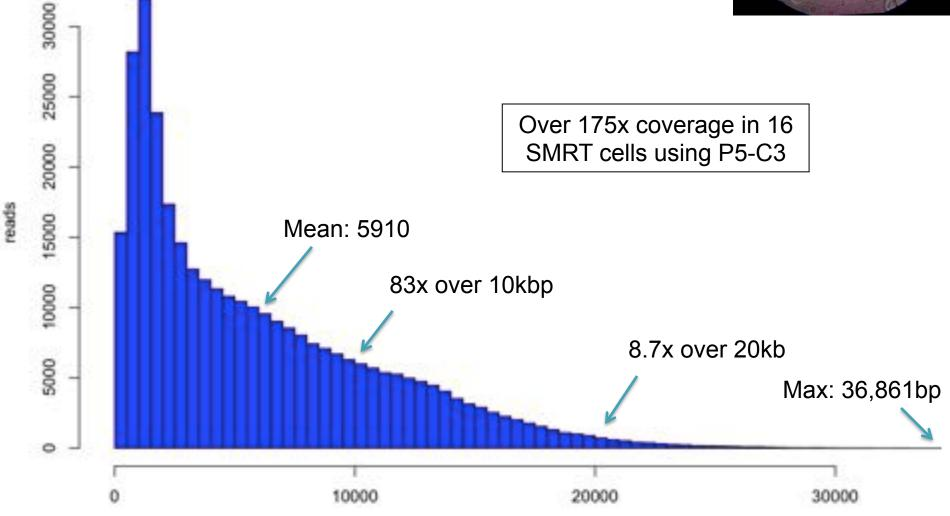
### Potential uses for rice genomes

- Understand basis of differences among subpopulations and varieties (duplications, CNVs, etc.)that lead to important phenotypic differences - this requires de novo assemblies - not simple resequencing
- Many of these differences relate to ability to grow in less than optimum conditions
- Low phosphorus
- Submergence
- Drought
- Disease exposure

#### A test genome – yeast: S. cerevisiae W303

PacBio RS II sequencing at CSHL Size selection using an 7 Kb elution window on a BluePippin<sup>™</sup> device from Sage Science





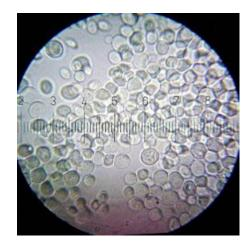
## S. cerevisiae W303

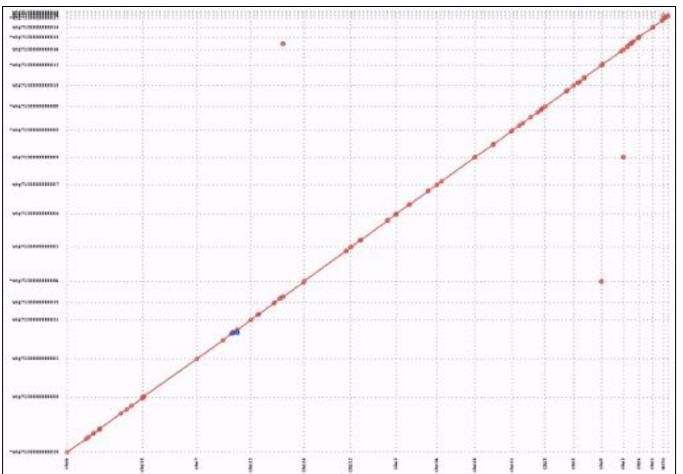
S288C Reference sequence

• 12.1Mbp; 16 chromo + mitochondria; N50: 924kbp

PacBio assembly using HGAP + Celera Assembler

• 12.4Mbp; 21 non-redundant contigs; N50: 811kbp; >99.8% id





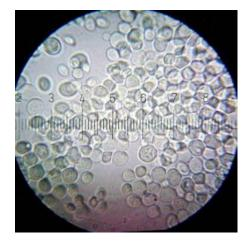
## S. cerevisiae W303

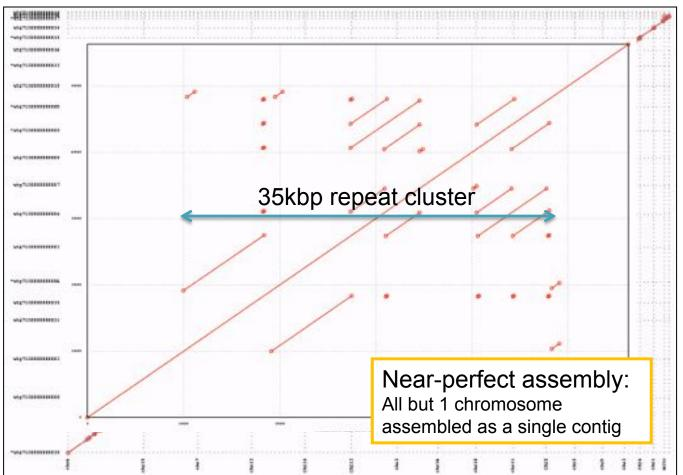
S288C Reference sequence

• 12.1Mbp; 16 chromo + mitochondria; N50: 924kbp

PacBio assembly using HGAP + Celera Assembler

• 12.4Mbp; 21 non-redundant contigs; N50: 811kbp; >99.9% id

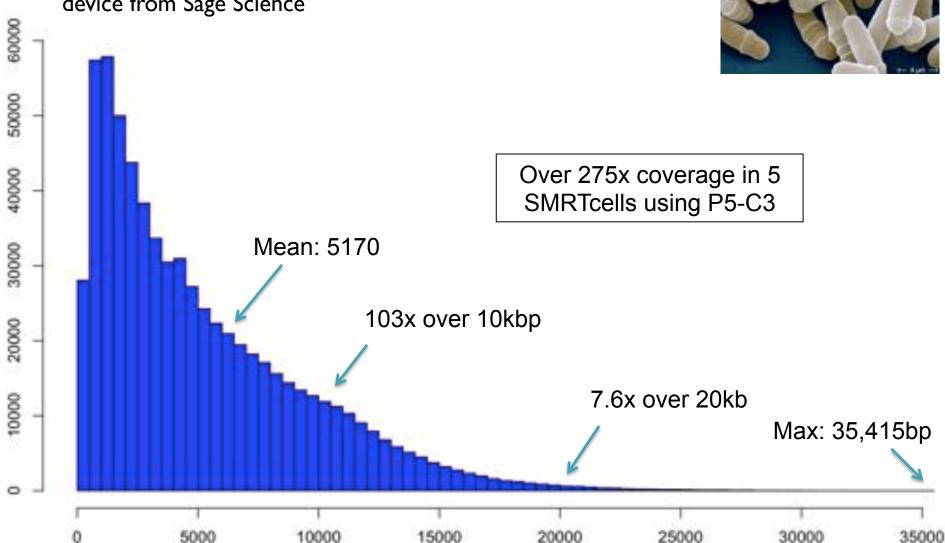




# S. pombe dg21

PacBio RS II sequencing at CSHL

 Size selection using an 7 Kb elution window on a BluePippin<sup>™</sup> device from Sage Science



# S. pombe dg21

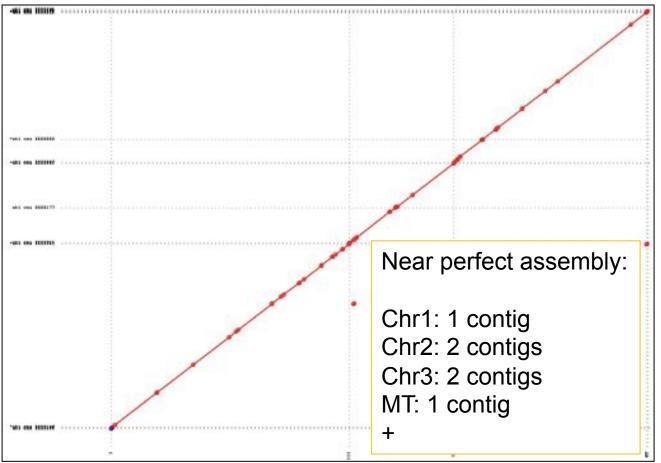
ASM294 Reference sequence

• 12.6Mbp; 3 chromo + mitochondria; N50: 4.53Mbp

PacBio assembly using HGAP + Celera Assembler

• 12.7Mbp; 13 non-redundant contigs; N50: 3.83Mbp; >99.98% id

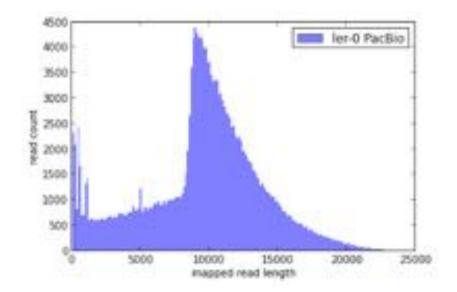




### A. thaliana Ler-0

http://blog.pacificbiosciences.com/2013/08/new-data-release-arabidopsis-assembly.html





Genome size:I 24.6 MbpChromosome N50:23.0 MbpCorrected coverage:20x over 10kb

#### A. thaliana Ler-O sequenced at PacBio

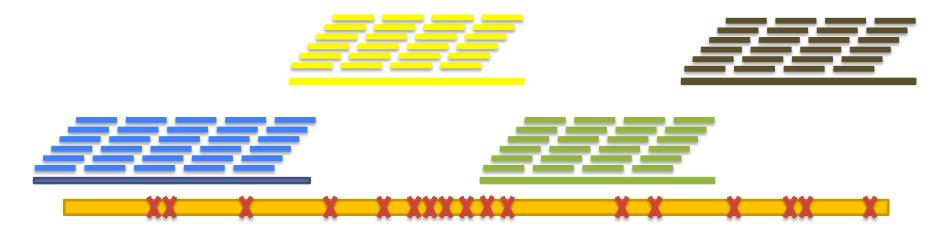
- Sequenced using the previous P4 enzyme and C2 chemistry
- Size selection using an 8 Kb to 50 Kb elution window on a BluePippin<sup>™</sup> device from Sage Science
- Total coverage >119x

Sum of Contig Lengths:	149.5Mb
N50 Contig Length:	8.4 Mb
Number of Contigs:	1788

High quality assembly of chromosome arms Assembly Performance: 8.4Mbp/23Mbp = 36% MiSeq assembly: 63kbp/23Mbp = .2%

#### ECTools: Error Correction with pre-assembled reads

https://github.com/jgurtowski/ectools



Short Reads -> Assemble Unitigs -> Align & Select - > Error Correct

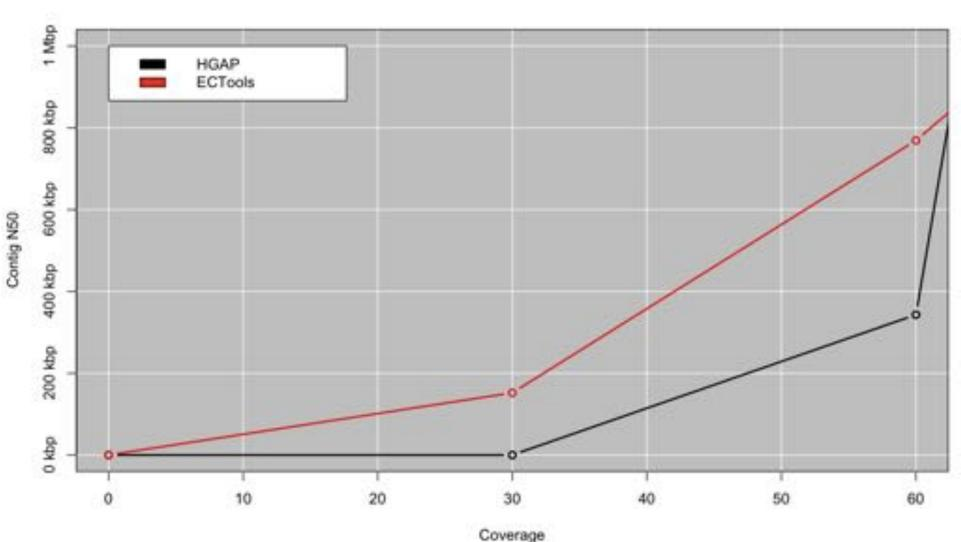
Can Help us overcome:

- 1. Error Dense Regions Longer sequences have more seeds to match
- 2. Simple Repeats Longer sequences easier to resolve

However, cannot overcome Illumina coverage gaps & other biases

#### A. thaliana Ler-0

http://blog.pacificbiosciences.com/2013/08/new-data-release-arabidopsis-assembly.html

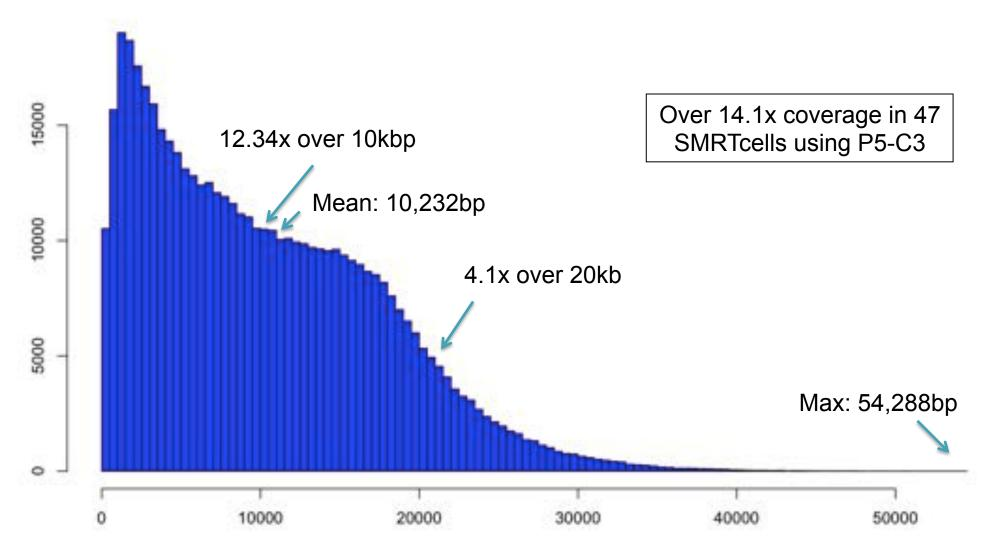


### O. sativa pv Indica (IR64)

PacBio RS II sequencing at PacBio

 Size selection using an 10 Kb elution window on a BluePippin<sup>™</sup> device from Sage Science






## O. sativa pv Indica (IR64)

Genome size: ~370 Mb Chromosome N50: ~29.7 Mbp

Assembly	Contig NG50	ECTools Read Length Mean: 9,348
<b>MiSeq Fragments</b> 25x 456bp (3 runs 2x300 @ 450 FLASH)	19,078	Max: 54,288bp 10.75x over 10kbp
"ALLPATHS-recipe" 50x 2x100bp @ 180 36x 2x50bp @ 2100 51x 2x50bp @ 4800	18,450	00 10000
ECTools 10.7x @ 10kbp	271,885	2000

#### Next steps

- Optimization of large fragment isolation and purification
- Optimization of loading SMRT cells efficiency and consistency
- Target other yeast genomes fermentation strains and various mutation containing strains
- Complete coverage of rice IR64
- Complete coverage of rice DJ123 (aus group)



### Summary



- Long read sequencing of eukaryotic genomes is here
- Technologies are quickly improving, exciting new scaffolding technologies
- Recommendations
  - < 100 Mbp: HGAP/PacBio2CA @ 100x PB C3-P5 expect near perfect chromosome arms
  - < IGB: HGAP/PacBio2CA @ I00x PB C3-P5 expect high quality assembly: contig N50 over IMbp
  - IGB: hybrid/gap filling
    expect contig N50 to be 100kbp IMbp
  - ➢ 5GB: Email <u>mschatz@cshl.edu</u>
  - Poster Schatz Poster #221 @ 5:00pm

## Acknowledgements

#### **McCombie Lab**

Panchajanya Deshpande Senem Mavruk Eskipehlivan Melissa Kramer Scott Ethe Sayers Sara Goodwin Eric Antoniou

#### <u>Schatz Lab</u> James Gurtowski

Hayan Lee Shoshana Marcus

#### <u>PacBio</u>

Cheryl Heiner Greg Khitrov

#### Cornell University

Susan McCouch Lyza Maron

Jim Hicks – CSHL Rob Martienssen - CSHL

#### **Pacific Biosciences**

