# High Throughput Sequence Analysis with MapReduce

Michael Schatz

June 18, 2009 JCVI Informatics Seminar





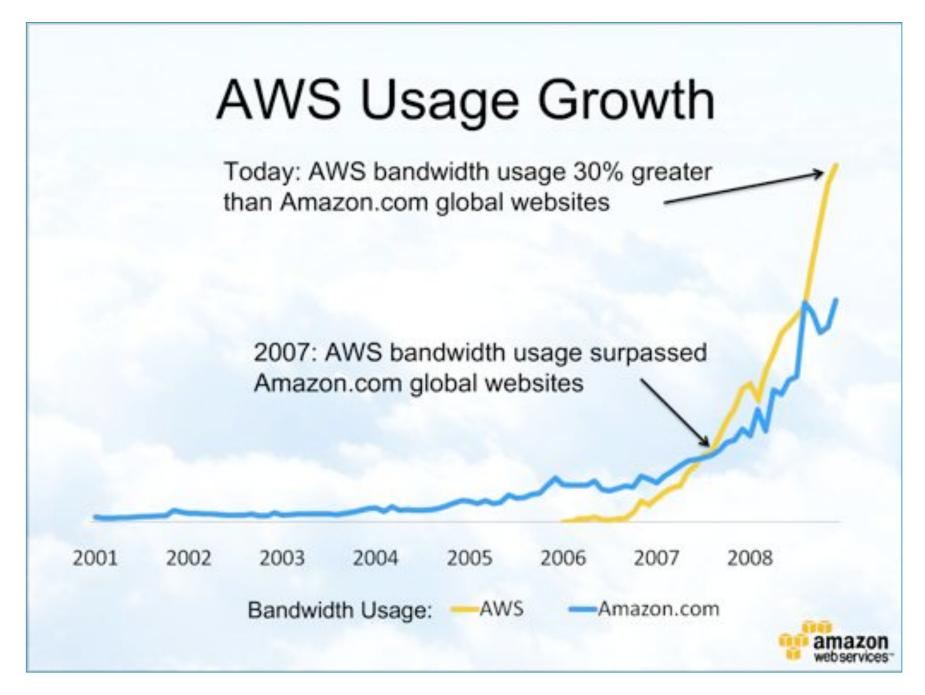
#### Outline

- I. Parallel Computing Resources
  - I. Amazon Cloud Services
  - 2. Hadoop & MapReduce
- 2. MapReduce Showcase
  - I. Read Mapping: CloudBurst
  - 2. Mapping & SNP Discovery: CrossBow
  - 3. De novo Genome Assembly
- 3. Summary and Questions

#### A Brief History of the Amazon Cloud

- Urban Legend
  - Additional capacity added every fall for the holiday shopping season, underutilized rest of the year...
- Official Story
  - Amazon is a technology company
    - Different divisions of Amazon are loosely coupled
  - Amazon Web Services is the 3<sup>rd</sup> Business Division
    - Retail & Seller Businesses





Source: http://www.slideshare.net/tracylaxdal/aws-startup-event-seattle-2009-aws-overview



Source: http://www.slideshare.net/tracylaxdal/aws-startup-event-seattle-2009-aws-overview

## **Amazon Web Services**

- Elastic Compute Cloud (EC2)
  - On demand computing power
    - Support for Windows, Linux, & OpenSolaris
- Simple Storage Service (S3)
  - Scalable data storage
    - 17¢ / GB transfer fee, 15¢ / GB monthly fee
- Elastic MapReduce (EMR)
  - Point-and-click Hadoop Workflows
    - Computation runs on EC2



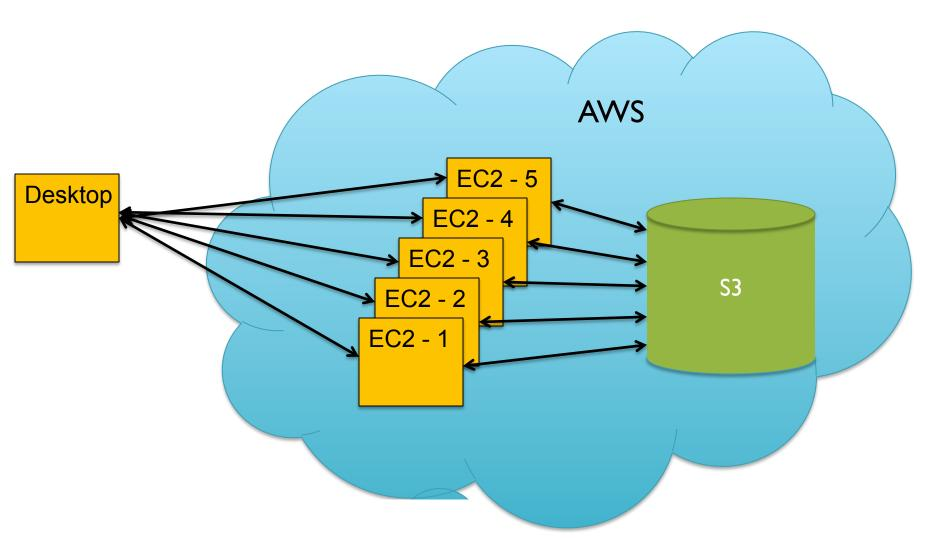


## EC2 Pricing and Models

	Small	High-CPU Medium	High-CPU Extra Large
Cores	I @ I.0 GHz	2 @ 2.5 GHz	8 @ 2.5 GHz
RAM	I.7 GB	I.7 GB	7 GB
Local Disk	150 GB	350 GB	1690 GB
Price	I0¢ / hour	20¢ / hour	80¢ / hour

- Instances boot on demand from virtual disk image
  - Stock images available for common configurations & operating systems
  - Custom images "easy" to create
- Reserved Instances
  - Pay small upfront fee, lower hourly rate

#### AWS Use Model



After machines spool up, ssh to instance them like any other server. Use S3 for persistent data storage, with very fast interconnect to EC2

## Hadoop MapReduce

- MapReduce is the parallel distributed framework invented by Google for large data computations.
  - Data and computations are spread over thousands of computers, processing petabytes of data each day (Dean and Ghemawat, 2004)
  - PankRank, Inverted Index Construction, Log Analysis, Distributed Grep,...
- Hadoop is the leading open source implementation of MapReduce
  - Sponsored by Yahoo, Google, Amazon, and other major vendors
  - Clusters with 10k nodes, petabytes of data
- Benefits
  - Scalable, Efficient, Reliable
  - Easy to Program
  - Open Source

- Challenges
  - Redesigning / Retooling applications
    - Not SunGrid, Not MPI

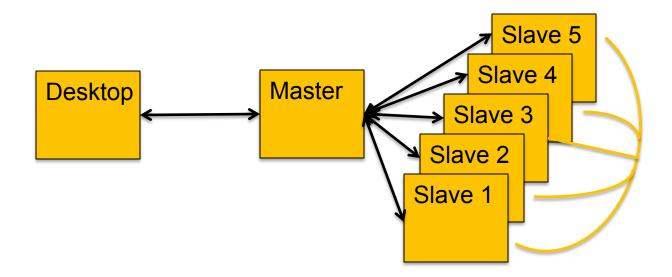


K-mer	Counting	with M	1apReo	duce
	nap	shuffle	red	luce
ATGAACCTTA	ATG,1 AAC,1 CTT TGA,1 ACC,1 TTA GAA,1 CCT,1	, 1 ATG CAA GCA TGA	$A \rightarrow 1  G \rightarrow 1  A \rightarrow 1, 1  A \rightarrow 1  A \rightarrow 1  A \rightarrow 1  A \rightarrow 1, 1, 1 $	ACA:1 ATG:1 CAA:2 GCA:1 TGA:1 TTA:3
GAACAACTTA	GAA,1 CAA,1 CTT AAC,1 AAC,1 TTA ACA,1 ACT,1	, 1 AGG CCT GGC	P => 1 G => 1 P => 1 P => 1 P => 1 P => 1	ACT:1 AGG:1 CCT:1 GGC:1 TTT:1
TTTAGGCAAC	TTT,1 AGG,1 CAA TTA,1 GGC,1 AAC TAG,1 GCA,1	,1 ACC CTI GAA	$C \rightarrow 1, 1, 1, 1, 1$ $C \rightarrow 1$ $C \rightarrow 1, 1$ $A \rightarrow 1, 1$ $G \rightarrow 1$	AAC:4 ACC:1 CTT:2 GAA:2 TAG:1

- Application developers focus on 2 (+1 internal) functions
  - Map: input -> key, value pairs
  - Shuffle: Group together pairs with same key
  - Reduce: key, value-lists -> output

Map, Shuffle & Reduce All Run in Parallel


#### Hadoop Use Model



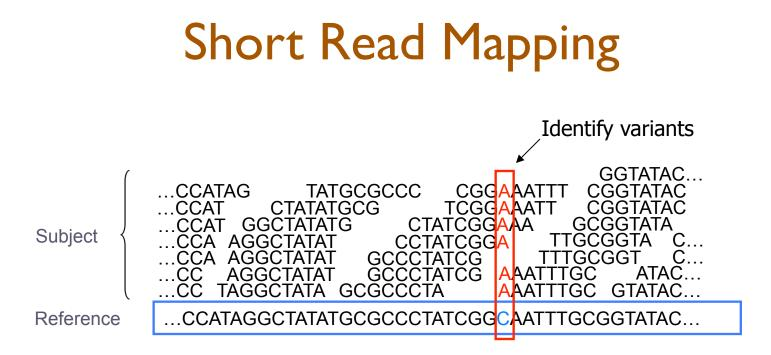
- Hadoop Distributed File System (HDFS)
  - Data files partitioned into large chunks (64MB), replicated on multiple nodes
  - NameNode stores metadata information (block locations, directory structure)
- Master node (JobTracker) schedules and monitors work on slaves
  - Computation moves to the data

#### Hadoop for Computational Biology?

• Biological research requires an increasing amount of data



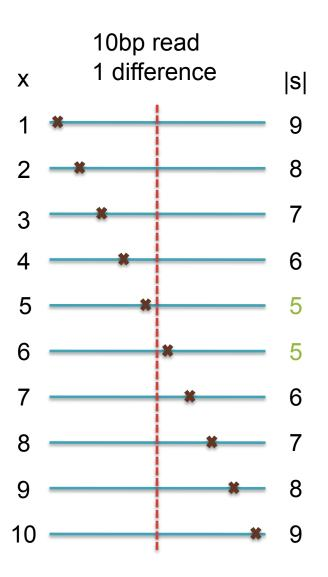
- Big data computing requires thinking in parallel
  - Hadoop may be an enabling technology



- Recent studies of entire human genomes analyzed billions of reads
  - Asian Individual Genome: 3.3 Billion 35bp, 104 GB (Wang et al., 2008)
  - African Individual Genome: 4.0 Billion 35bp, 144 GB (Bentley et al., 2008)
- Alignment computation required >10,000 CPU hours\*
  - Alignments are "embarassingly parallel" by read
  - Variant detection is parallel by chromosome region

#### Seed and Extend

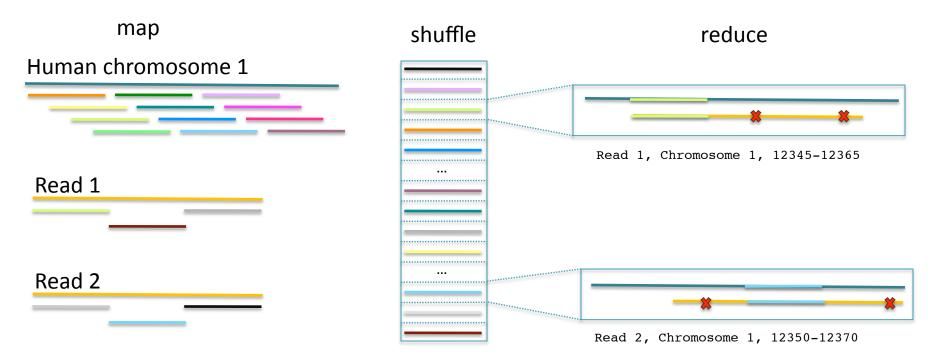
- Good alignments must have significant exact alignments
  - Use exact alignments to seed search for longer in-exact alignments
  - Minimal exact alignment length = l/(k+1)
- RMAP (Smith et al, 2008)
  - Catalog mers in reads as seeds
  - Stream across reference sequence
  - Count mismatches of reads anchored by seeds
- Expensive to scale to large experiments or highly sensitive searches
  - If only there was a way to parallelize execution...



## CloudBurst



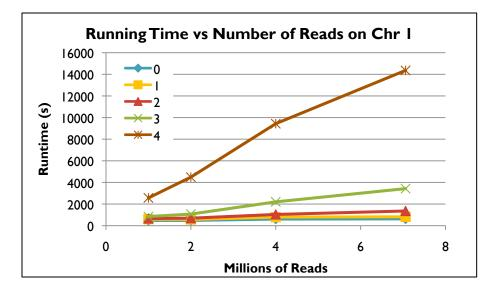
- I. Map: Catalog K-mers
  - Emit k-mers in the genome and reads
- 2. Shuffle: Collect Seeds
  - Conceptually build a hash table of k-mers and their occurrences
- 3. Reduce: End-to-end alignment
  - If read aligns end-to-end with ≤ k errors, record the alignment

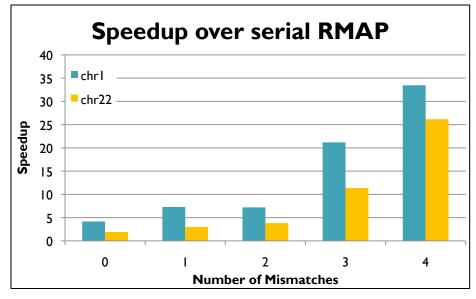


Schatz, MC (2009) CloudBurst: Highly Sensitive Read Mapping with MapReduce. Bioinformatics. 25:1363-1369

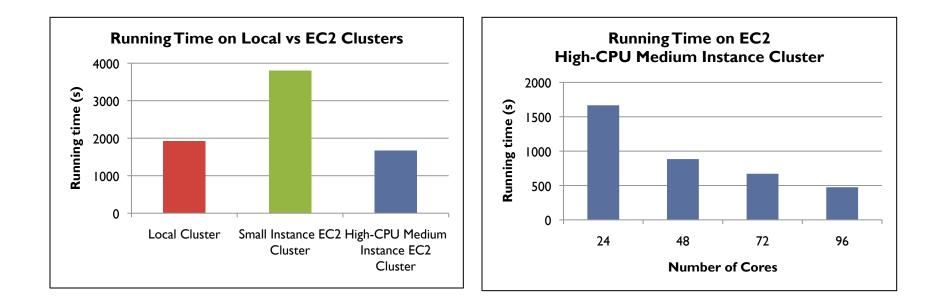
#### **CloudBurst Results**

- Evaluate running time on local 24 core cluster
  - Running time increases linearly with the number of reads
- Compare to RMAP
  - Highly sensitive alignments have better than 24x linear speedup.
- Produces identical results in a fraction of the time





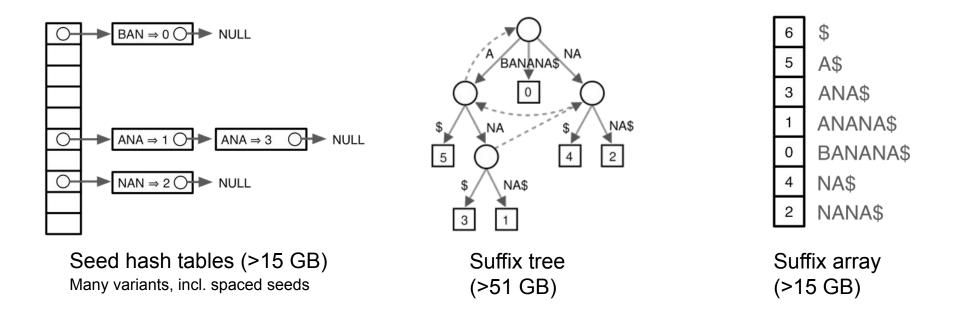
#### **EC2** Evaluation



- CloudBurst running times for mapping 7M reads to human chromosome 22 with at most 4 mismatches on the local and EC 2 clusters.
- The 24-core Amazon High-CPU Medium Instance EC2 cluster is faster than the 24-core Small Instance EC2 cluster, and the 24-core local dedicated cluster.
- The 96-core cluster is 3.5x faster than the 24-core, and 100x faster than serial RMAP.

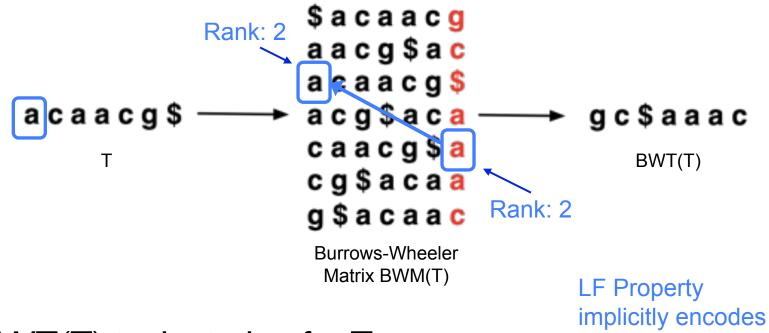
#### **CloudBurst Reflections**

- CloudBurst efficiently reports every k-difference alignment of every read
  - But many applications only need the best alignment
  - Finding just the best alignment needs an in-memory index



#### **Burrows-Wheeler Transform**

• Reversible permutation of the characters in a text



• BWT(T) is the index for T

Burrows M, Wheeler DJ: A block sorting lossless data compression algorithm. *Digital Equipment Corporation, Palo Alto, CA* 1994, Technical Report 124; 1994

Suffix Array

#### Bowtie: Ultrafast Short Read Aligner

- Quality-aware backtracking of BWT to rapidly find the best alignment(s) for each read
- BWT precomputed once, easy to distribute, and analyze in RAM
  - 3 GB for whole human genome
- Support for paired-end alignment, quality guarantees, etc...
  - Langmead B, Trapnell C, Pop M, Salzberg SL. (2009) Ultrafast and memory-efficient alignment of short DNA sequences to the human genome. *Genome Biology* 10:R25.



BWT(Reference)

Query: AATGATACGGCGACCACCGAGATCTA

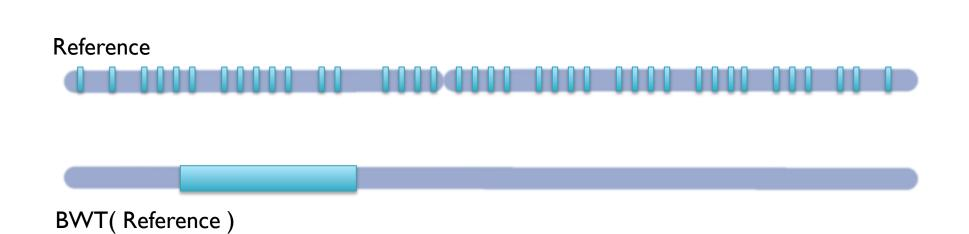




BWT(Reference)

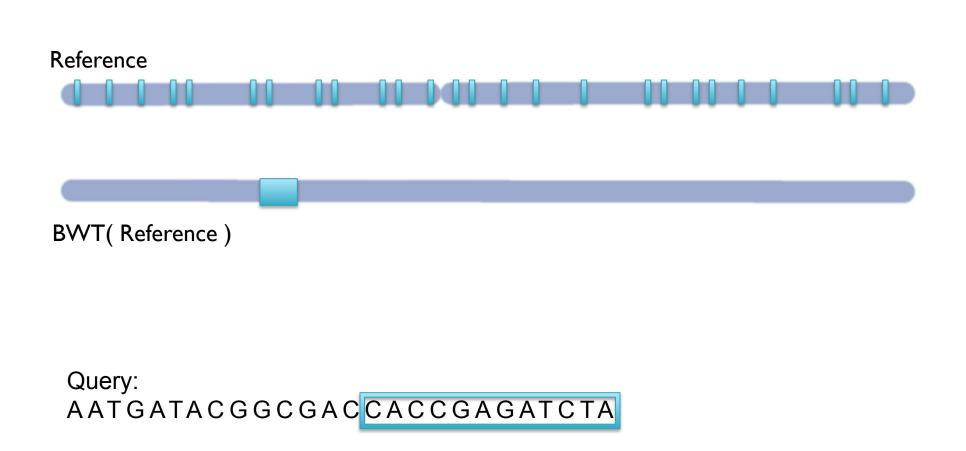
Query: AATGATACGGCGACCACCGAGATCTA



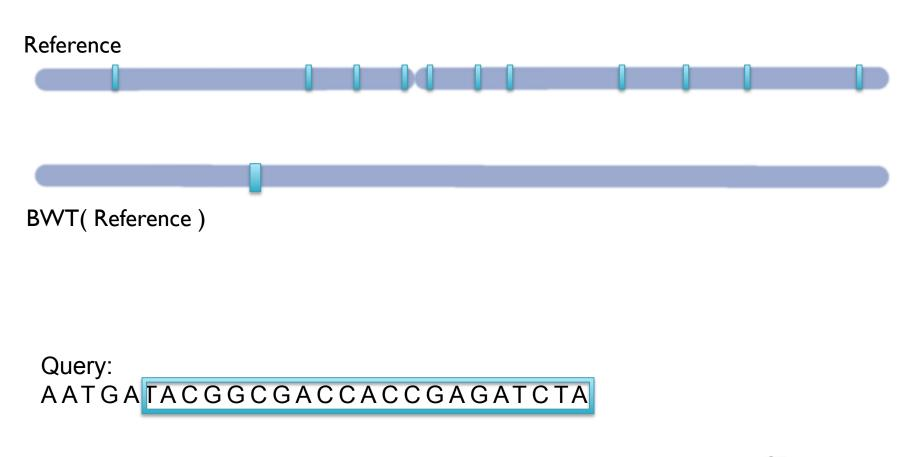


Query: AATGATACGGCGACCACCGAGATCTA

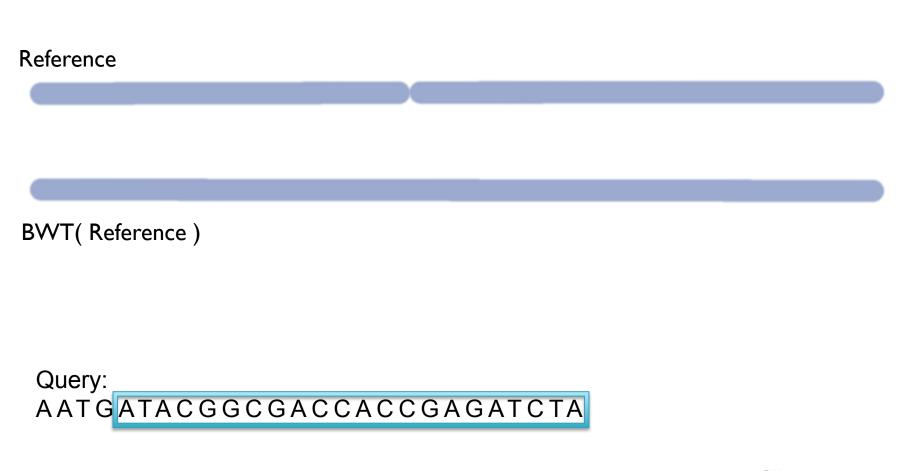




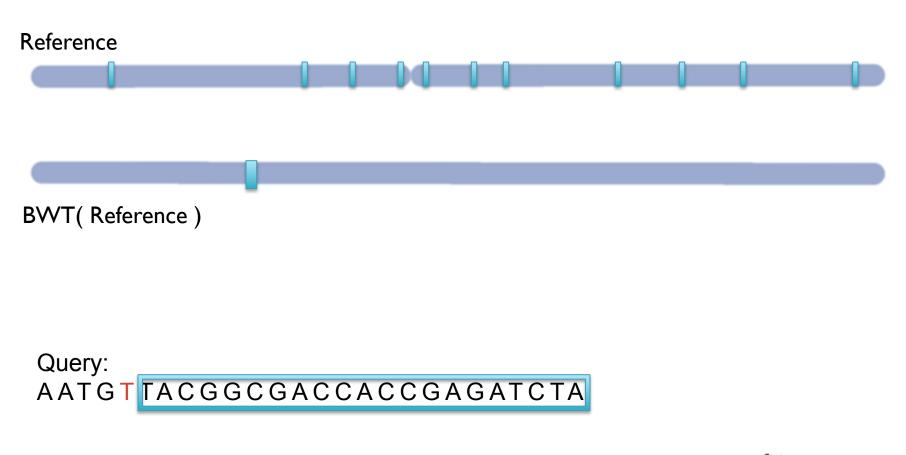




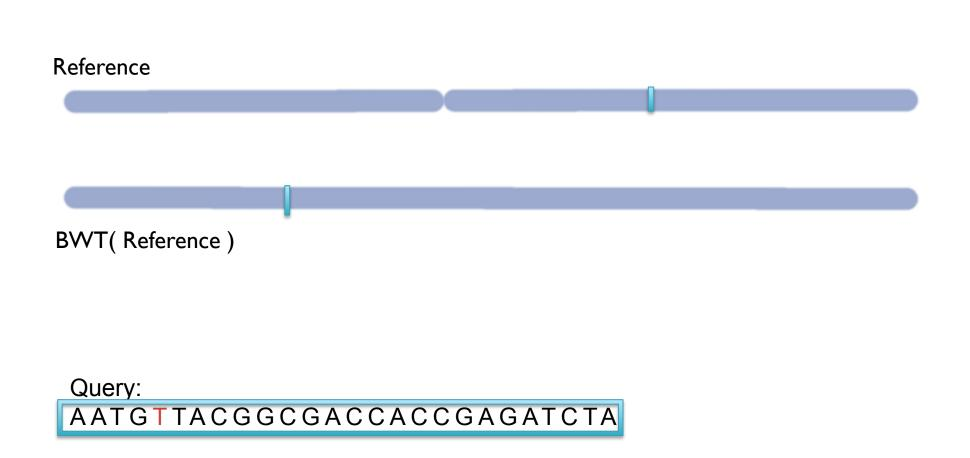














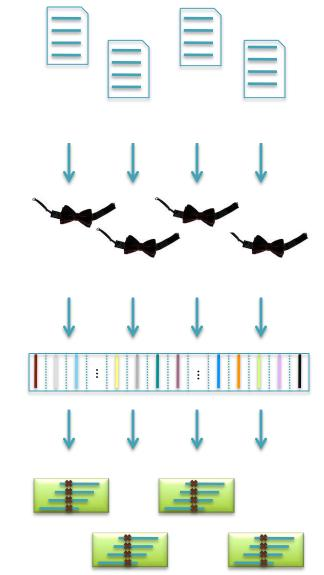
#### Comparison to MAQ & SOAP

	CPU time	Wall clock time	Reads mapped per hour (millions)	Peak virtual memory footprint (MB)	Bowtie speedup	Reads aligned (%)
Bowtie -v 2 (server)	15m:07s	15m:41s	33.8	1,149	(¥	67.4
SOAP (server)	91h:57m:35s	91h:47m:46s	0.10	13,619	351x	67.3
Bowtie (server)	17m:58s	18m:26s	28.8	1,353	it.	71.9
Bowtiebest (server)	46m:54s	47m:23s	11.2	2,383	2.6x	72.0
Maq (server)	32h:56m:53s	32h:58m:39s	0.27	804	107x	74.7

Performance and sensitivity of Bowtie v0.9.6, SOAP v1.10, Maq v0.6.6 when aligning 8.84M reads from the 1000 Genome project [NCBI Short Read Archive:SRR001115] trimmed to 35 base pairs. The "soap.contig" version of the SOAP binary was used. SOAP could not be run on the PC because SOAP's memory footprint exceeds the PC's physical memory. For the SOAP comparison, Bowtie was invoked with "-v 2" to mimic SOAP's default matching policy (which allows up to 2 mismatches in the alignment and disregards quality values). For the Maq comparison Bowtie is run with its default policy, which mimics Maq's default policy of allowing up to 2 mismatches in the first 28 bases and enforcing an overall limit of 70 on the sum of the quality values at all mismatched positions. To make Bowtie's memory footprint more comparable to Maq's, Bowtie is invoked with the "-z" option in all experiments to ensure only the forward or mirror index is resident in memory at one time.

#### Crossbow: Rapid Whole Genome SNP Analysis

- Align billions of reads and find SNPs
  - Reuse software components: Hadoop Streaming
- Map: Bowtie
  - Emit (chromome region, alignment)
- Shuffle: Hadoop
  - Group and sort alignments by region
- Reduce: SoapSNP (Li et al, 2009)
  - Scan alignments for divergent columns
  - Accounts for sequencing error, known SNPs

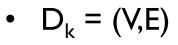


#### Results coming soon

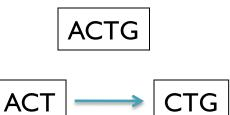
## Short Read Genome Assembly

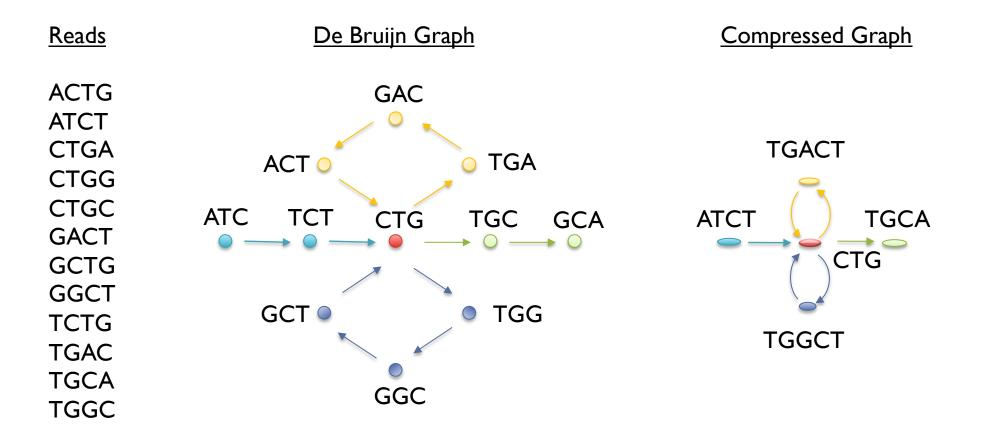
- Several new assemblers developed for short read data
  - Variations on compressed de Bruijn graphs
     Velvet (Zerbino & Birney, 2008)
     ALLPATHS (Butler et al, 2008)
     ABySS (Simpson et al, 2009)
- Short Read Assembler Outline
  - I. Construct compressed de Bruijn Graph
  - 2. Remove sequencing error from graph
  - 3. Use mate-pairs to resolve ambiguities
- Successful for small to medium genomes
  - 2Mbp bacteria 39Mbp fungal assembly

#### de Bruijn Graph Construction



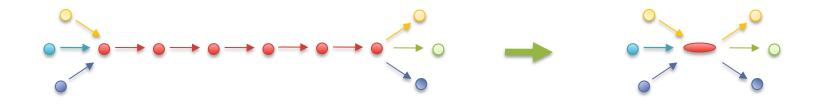
- V = All length-k mers (k < l)
- E = Directed edges between consecutive mers





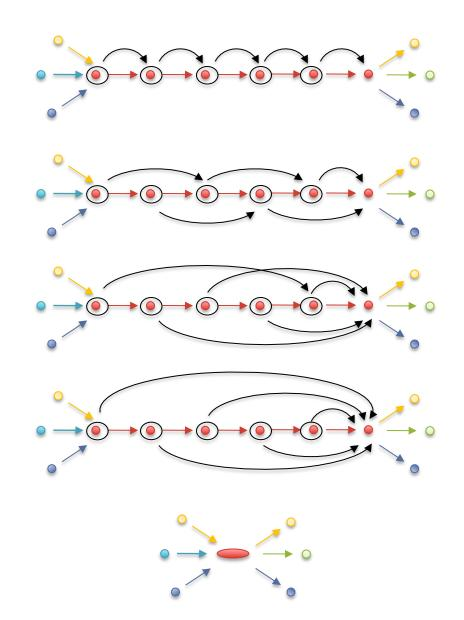
#### Genome Assembly with MapReduce

- The new short read assemblers require tremendous computation
  - Velvet on 48x coverage of 2 Mbp S. suis requires > 2GB of RAM
  - ABySS on 42x coverage of human required ~4 days on 168 cores
- Challenge: How to efficiently implement assembly algorithms in (restricted) MapReduce environment?
  - Different nodes of the graph are stored on different machines.



## Parallel Path Compression

- List Ranking Problem
  - General problem of parallel linked list operations
- Pointer Jumping (Wyllie, 1979)
  - Add tail pointer to each node
  - In each round, advance (double) the tail pointer
  - Collect and concatenate all the nodes in a simple path
  - O(log S) parallel cycles
    - B. anthracis 268,925 -> 19+1 cycles
    - Human: 37,172 ->16+1 cycles





## Summary

- I. Hadoop is well suited to big data biological computation
- 2. Hadoop Streaming for easy scaling of existing software
- 3. Cloud computing is an attractive platform to augment resources
- 4. Look for many cloud computing & MapReduce solutions this year

#### Acknowledgements



Steven Salzberg



Mihai Pop



Jimmy Lin



Ben Langmead





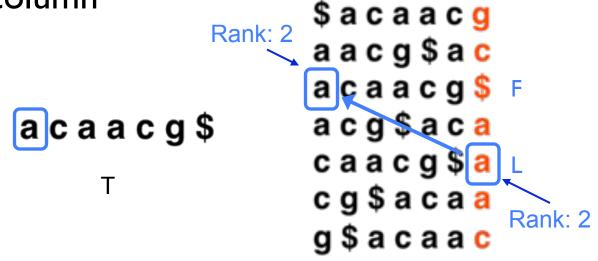


## Thank You!

http://www.cbcb.umd.edu/~mschatz

## **Burrows-Wheeler Transform**

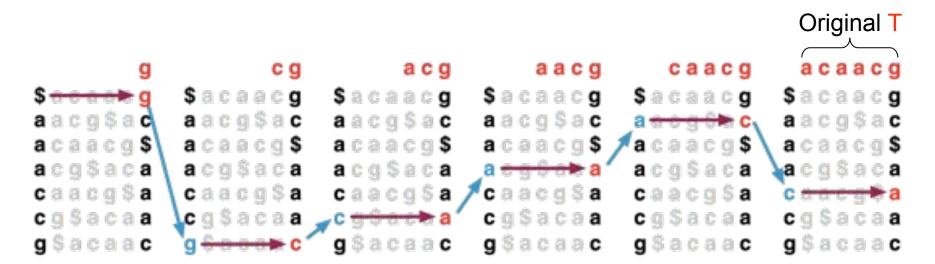
- Property that makes BWT(T) reversible is LF Mapping
  - i<sup>th</sup> occurrence of a character in Last column is same *text* occurrence as the i<sup>th</sup> occurrence in First column



- [ E(r): function taking [ row r to corresponding E

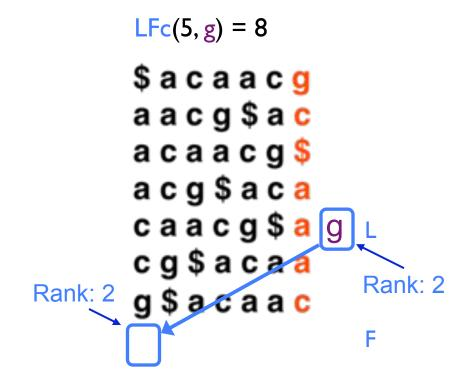
#### **Burrows-Wheeler Transform**

- Recreating T from BWT(T)
  - Start in the first row and apply LF repeatedly, accumulating predecessors along the way



#### Exact Matching

 LFc(r, c) does the same thing as LF(r) but it ignores r's actual final character and "pretends" it's c:

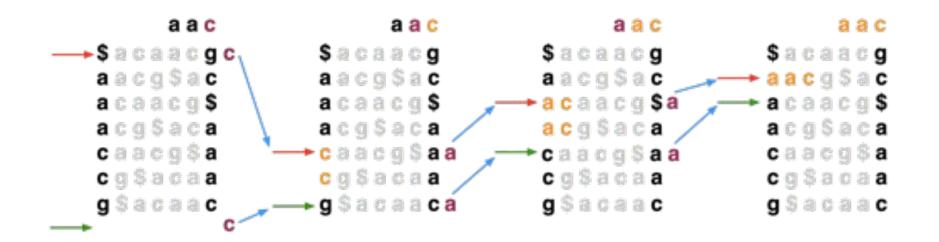


#### Exact Matching

 Start with a range, (top, bot) encompassing all rows and repeatedly apply LFc:

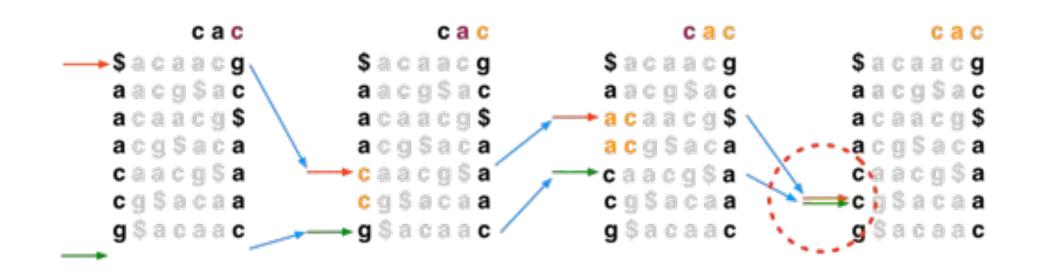
top = LFc(top, qc); bot = LFc(bot, qc)

**qc** = the next character to the left in the query



Ferragina P, Manzini G: Opportunistic data structures with applications. FOCS. IEEE Computer Society; 2000.

#### Exact Matching



 If range becomes empty (top = bot) the query suffix (and therefore the query as a whole) does not occur